

Safety through knowledge and performance.

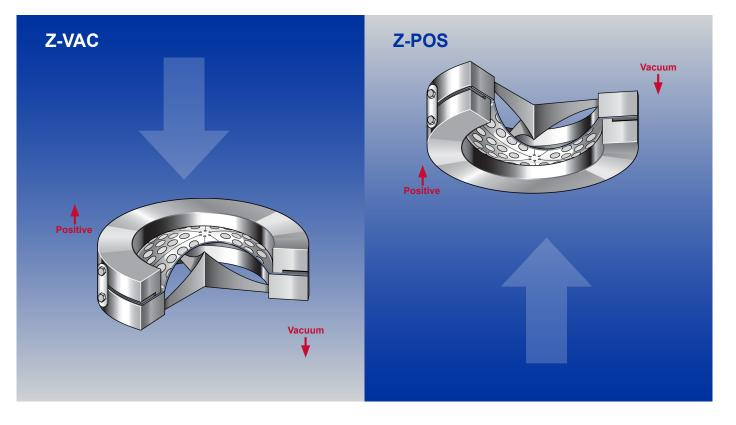


Protect your Processing or Storage Tank from Vacuum and/or Over-Pressurization in a Single Device

The ZOOK Z-VAC and Z-POS Series are a range of bi-directional rupture disk and holder assemblies designed to relieve between 1" - 109" (25 mm to 2768.6 mm) water column in one direction and 2 psig - 150 psig (0.14 barg to 10.34 barg) in the other direction uniquely protecting processing, fermentation, storage tanks and low strength vessels from vacuum implosion or over-pressure failure in a single device. Both designs relieve ultra-low pressure settings. The Z-VAC allows ultra-low pressure relief in the vacuum direction starting at 1" (25 mm) of water column differential and features user-friendly replaceable knife blades to ensure optimum performance. The Z-POS allows ultra-low pressure relief in the positive direction starting at 1" (25 mm) of water column differential.

How Does Z-VAC/Z-POS Work?

Ultra-Low pressure relief is controlled by a laser cut collapsible girdle. For Ultra-Low vacuum protection (Z-VAC) vacuum pressure pulls the Teflon seal against the girdle. For Ultra-Low over pressure protection (Z-POS) positive pressure pushes the Teflon seal against the girdle deflecting it towards the razor sharp knife-blades built into the holder. As pressure approaches the relief setting, the girdle collapses allowing the seal to be cut by the knife-blades. Laser cut holes in the mid pressure burst cap or non-opening support provide optimum flow when the rupture disk relieves in the Ultra-Low pressure direction.





Z-VAC & Z-POS Disk

Rupture Disk Features

- Highly accurate, ultra-low burst pressures starting at 1" (25 mm) water column
- Dual-acting design, with laser-cut metal top section and girdle
- Sizes 2" to 12" / 50 mm to 300 mm and above
- Standard 316 girdle for a full range of vacuum pressures ensures clean opening of the seal at a specified pressure
- Burst ratings from 1" (25 mm) of the water column to 150 psig (10.34 barg)
- Temperature ratings to 500°F (260°C)
- Permanently attached 3D stainless steel tag shows positive and vacuum flow directions
- Optional integral burst indication*





Sanitary fitting holders are available to allow direct connection to systems utilizing ferrule connections. For more information on our ProVAC-S / ProPOS-S sanitary disks, contact a ZOOK representative.

BI Integral Indicator Available

The BI Series offers a simple and effective means of remote monitoring of the disk.

- The BI is installed on the atmospheric side of the Teflon seal protecting it from the process
- Provides signal indication instantly upon rupture of the disk

*See table 1 on minimum burst rating requirements







Z-VAC & Z-POS Holder






Rupture Disk Holder Features

- Designed for installation between standard pipe flanges
- Designed exclusively for use with the Z-VAC and Z-POS series rupture disks
- Replaceable knife blades ensure optimal performance
- Non-torque sensitive flat seal design
- The Z-VAC & Z-POS Holder and rupture disk are preassembled using side-clips
- Standard materials of construction: 316 or carbon steel. Other materials available upon request
- Permanently attached stainless steel nameplates are standard. Nameplates show positive and vacuum flow directions to provide visual verification that holder assembly is properly oriented in the piping system

Sanitary Fitting Holders

Sanitary fitting holders are ideal for high purity environments.

For more information on our ProVAC-S / ProPOS-S sanitary holders, contact a ZOOK representative.




ZOOK Differentiator

ZOOK'S Unique Replaceable Knife Blade Design

- Dull blades can result in collapsed tanks
- Allows higher level of safety maintenance
- Availability of spare blades on site leads to quick changeovers and greater operational safety
- Provides lower cost inventory compared to other designs
- Lower costs, less downtime, enhanced safety
- Replacement blades easy to change



Components Z-VAC Configuration



Holder Outlet

Insert type rupture disk holder manufactured from 316 or carbon steel. Other materials also available.

Non-Opening Pressure Support

Provides protection to seal in case of positive pressure.



OPTIONS: Laser Cut Burst Cap

Provides higher pressure relief at specified rating.



Protective Ring

Provides seat area protection for seal on applications that do not require positive relief or operation.

Seal

Evenly distributes pressure in both the vacuum and positive pressure direction.

OPTION: Integral Burst Indication

Girdle

Standard material is 316SS. Also, available in TEFLON. Controls the standard min. to max. inches of water column negative (vacuum) pressure rating.

Holder Inlet

Insert type rupture disk holder manufactured from 316 or carbon steel.

Vacuum Relief Direction



Table 1Z-VAC & Z-POS Burst Ratings

	Higher Pressure Relief						Ultra Low Pressure Girdle Relief								
Disk Size		Burst Pressure Range Burst Cap				Burst Pressure Range Metal Girdle				With Integral Burst Indicator Metal Girdle				Burst	
															psig barg
		Min	Мах	Min	Мах	Min	Мах	Min	Мах	Min	Мах	Min	Мах		
		2"	50 mm	15	150	1.03	10.3	1	109	25	2768	28	109	711	2768
3"	80 mm	8	150	0.55	10.3	1	109	25	2768	20	109	508	2768		
4"	100 mm	7	125	0.48	8.62	1	64	25	1625	10	64	254	1625		
6"	150 mm	4	100	0.28	6.89	1	64	25	1625	10	64	254	1625	minus 6 InWC MAX ratings	
8"	200 mm	3	75	0.21	5.17	1	64	25	1625	10	64	254	1625	above 45 InWC: minus 15 InWC	
10"	250 mm	3	50	0.21	3.45	1	54	25	1371	10	54	254	1371	minus 15 mvvC	
12"	300 mm	2	40	0.14	2.76	1	54	25	1371	10	54	254	1371		
Max	Max. Temp.		500°F (260°C)			500°F (260°C)				400°F (204°C)					
	Note: Series Minimum and Maximum Pressure Ratings @ 72°F (22°C)														

Table 2A

Z-VAC & Z-POS Series Disk with Rated Burst Cap – Manufacturing Range

Burst Pressure Range (psig)										
		Standard			Burst					
Minimum	Maximum	Stan	uaru	Half		Quarter		Zero		Tolerance
	Minimum	Waximum	Minus	Plus	Minus	Plus	Minus	Plus	Minus	Plus
Min	<1.0	0	0.3	0.00	0.15	0.00	0.08	0.00	0.00	± 0.25 psig
1.0	<2.5	0.5	0.5	0.25	0.25	0.13	0.13	0.00	0.00	± 0.33 psig
2.5	<4.0	1	1	0.50	0.50	0.25	0.25	0.00	0.00	± 0.5 psig
4.0	<7.0	1	2	0.50	1.00	0.25	0.50	0.00	0.00	± 0.5 psig
7.0	<11.0	1.5	2.5	0.75	1.25	0.38	0.63	0.00	0.00	± 0.8 psig
11.0	<15.0	2	3	1.00	1.50	0.50	0.75	0.00	0.00	± 1.3 psig
15.0	<17	2	3	1.00	1.50	0.50	0.75	0.00	0.00	± 2.0 psig
17	<26	2	4	1.00	2.00	0.50	1.00	0.00	0.00	± 2.0 psig
26	<40	3	5	1.50	2.50	0.75	1.25	0.00	0.00	± 2.0 psig
40	<66	4	6	2.00	3.00	1.00	1.50	0.00	0.00	± 5%
66	<101	5	9	2.50	4.50	1.25	2.25	0.00	0.00	± 5%
101	<151	6	12	3.00	6.00	1.50	3.00	0.00	0.00	± 5%
151	<201	9	16	4.50	8.00	2.25	4.00	0.00	0.00	± 5%



Table 2B

Z-VAC & Z-POS Series Disk with Rated Burst Cap – Total Performance Tolerance

Burst	Pressure	Total Performance Tolerance							
Rang	e (barg)	Standard	Reduced Tolerance						
Minimum	Minimum Maximum		Good	Better	Best				
Min	<0.069	±75%	±73%	±70%	±0.017 barg				
0.069	<0.172	±65%	±45%	±35%	±0.023 barg				
0.172	<0.276	±50%	±30%	±20%	±0.035 barg				
0.276	<0.483	±50%	±30%	±20%	±0.035 barg				
0.483	<0.759	±50%	±30%	±20%	±0.055 barg				
0.759	<1.034	±25%	±20%	±15%	±0.090 barg				
1.034	<1.172	±25%	±20%	±15%	±0.138 barg				
1.172	<1.793	±25%	±20%	±15%	±0.138 barg				
1.793	<2.758	±20%	±15%	±10%	±0.138 barg				
2.758	<4.552	±15%	±10%	±7.5%	±5%				
4.552	<6.966	±15%	±10%	±7.5%	±5%				
6.966	<10.412	±10%	±7.5%	±6.5%	±5%				
10.412	<13.859	±10%	±7.5%	±6.5%	±5%				

Table 3

Z-VAC & Z-POS Series Disk Holder Dimensions

Holder No	minal Size	ANSI 150	Holder OD	DIN PN10	Holder OD	Hei	Gauge Tap (Optional)	
2"	50 mm	4"	101.6 mm	4.2"	107 mm	1 ¼"	31.7 mm	
3"	80 mm	5 ¼"	133.3 mm	5.6"	142 mm	1 ¼"	31.7 mm	
4"	100 mm	6 ¾"	171.4 mm	6.4"	162 mm	1 ¼"	31.7 mm	1/8" FNPT
6"	150 mm	8 5⁄8"	219.0 mm	8.6"	218 mm	1 1⁄4"	31.7 mm	
8"	200 mm	10 7⁄8"	276.2 mm	10.7"	273 mm	1 ¾"	34.9 mm	
10"	250 mm	13 ¼"	336.5 mm	12.9"	328 mm	1 ¾"	44.4 mm	1/4" FNPT
12"	300 mm	16"	406.4 mm	14.9"	378 mm	1 ¾"	44.4 mm	1/4 FNP1

Contact ZOOK for alternative flanges. *Note: Holder height does not include the rupture disk allow approximately 0.020" to 0.040" (0.5mm to 1.0mm). Disk dome extends past holder faces and allowance for this should be made in the installation. Teflon - Trademark of The Chemours Company **ZOOK** is committed to finding pressure relief solutions for our customers that maximize their productivity and performance while keeping them safe. ZOOK is a global market leader with over 90 years of manufacturing expertise of high quality metal & graphite rupture disks and other pressure relief products. ZOOK has global locations in the USA, United Kingdom, Canada and Malaysia, with state-of-the-art manufacturing facilities in Canada and the USA.

Our products are sold in 65+ countries and to-date have over 6,000 customers buying our products worldwide.

We are dedicated to investing heavily in the latest technology and production to stay competitive in the marketplace, and are able to offer comprehensive solutions to the selection and sizing of products best suited for each customer application.

SERVING AMERICA, CENTRAL & SOUTH AMERICA

16809 Park Circle Drive Chagrin Falls, Ohio 44022 United States

Toll Free: +1 800 543 1043 Phone: +1 440 543 1010 E-mail: sales@zookdisk.com Website: www.zookdisk.com

SERVING EUROPE, MIDDLE EAST & AFRICA

Navigation House, Bridge Street Killamarsh, Sheffield S21 1AL United Kingdom

Phone: +44 (0) 1909 560999 E-mail: sales.europe@zookdisk.com Website: www.zookdisk.com

ALL OTHER INTERNATIONAL INQUIRIES

E-mail: sales@zookdisk.com

SERVING CANADA

4400 South Service Road Burlington, Ontario L7L 5R8 Canada

Toll Free: +1 800 370 6057 Phone: +1 905 681 2885 E-mail: sales.canada@zookdisk.com Website: www.zookdisk.com

SERVING ASIA PACIFIC

Menara LGB TTDI Unit 6-3A, Level 6, Menara LGB, No. 1, Jalan Wan Kadir, Taman Tun Dr. Ismail, 60000 Kuala Lumpur, Malaysia

Phone: +603 2706 0098 E-mail: sales.asia@zookdisk.com Website: www.zookdisk.com



ZVAC-ZPOS_062022

